

NET (neuroendocrine tumour) & NEC (neuroendocrine carcinoma)

Coding issues

Otto Visser June 2019



Endocrine or neuro-endocrine?

- Endocrine cells release hormones into the blood but do not receive neural input
- Neuro-endocrine cells receive neural input (neurotransmitters from nerve cells) and release hormones into the blood
- NET = tumour of neuro-endocrine cells
- Neuro-endocrine cells can be found everywhere in the body where there is <u>epithelium</u>, so not in the CNS, bone or soft tissues





- As neuro-endocrine tumours can produce (a large variety of) hormones, patients can have all kinds of symptoms related to the hormone production
- 'carcinoid syndrome' (serotonin production)





Most common sites of NET/NEC

Lungs (mostly NEC) Gastro-intestinal tract

- ileum/jejunum
- appendix
- pancreas

Thyroid gland

Skin

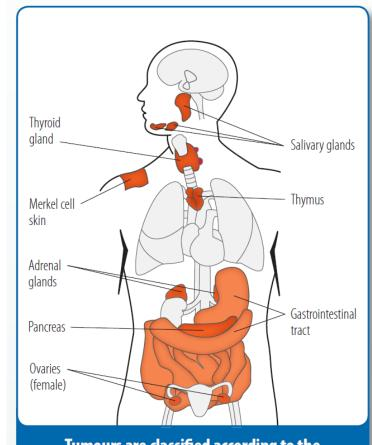
Salivary glands

Thymus

Adrenal gland (cortex)

Ovaries





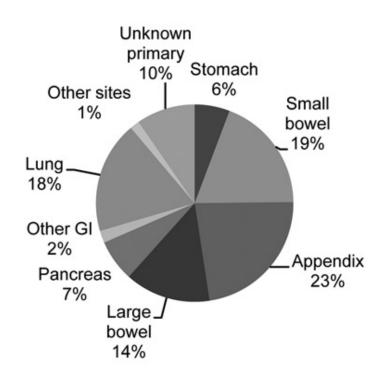
Tumours are classified according to the organ from which they orginate



G1NET

- Grade 1
- carcinoid
- well differentiated NET
- NET grade 1
- NEC grade 1
- → Code as M8240/3(1)

G1NET





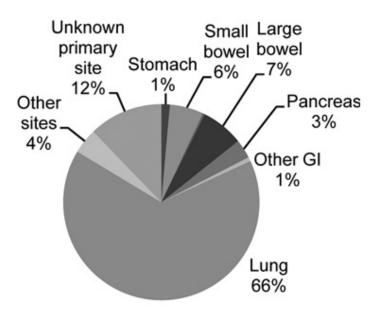




Grade 2

- atypical carcinoid
- moderately differentiated NET
- NET grade 2
- NEC grade 2
- \rightarrow Code as M8249/3(2)

G2NET







Other NET

- NET, no grade specified \rightarrow code as 8240/39
- NET, G3 \rightarrow code as 8249/33

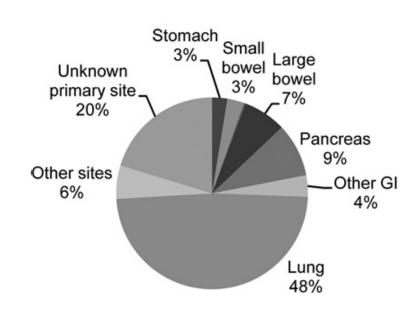




G3-LCNEC

Grade 3

- grade 3 large cell neuroendocrine carcinoma
- poorly differentiated neuroendocrine carcinoma
- grade 3 neuroendocrine carcinoma
- large cell neuroendocrine carcinoma
- \rightarrow Code as M8013/3(3)



G3-LCNEC

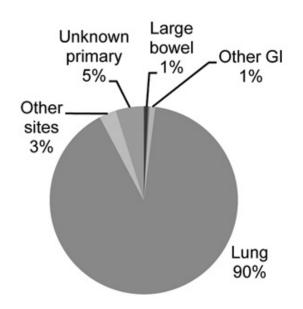




G3-SCNEC

Grade 4

- Grade 3 small cell neuroendocrine carcinoma
- undifferentiated neuroendocrine carcinoma
- small cell neuroendocrine carcinoma
- small cell carcinoma
- → Code as M8041/3(4)



G3-SCNEC







Neuroendocrine carcinoma, grade unknown \rightarrow Code as M8246/3

Try to avoid code 8246

Never code NET as 8246





NET or NEC (all grades) primary to the <u>skin</u> \rightarrow Code as M8247/3 (Merkel cell carcinoma)

Merkel cell carcinoma is the most aggressive skin cancer!

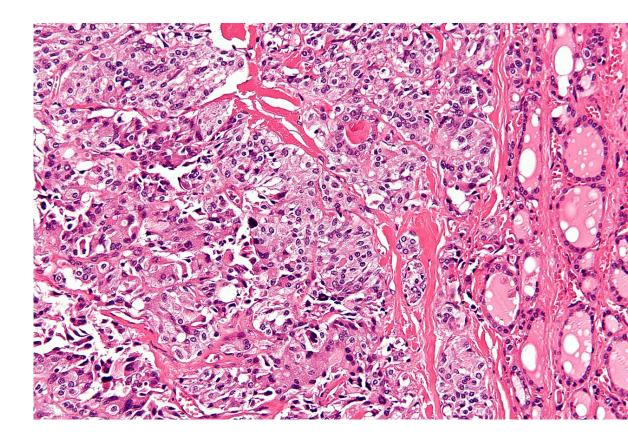






NET/NEC of the thyroid

- NET or NEC (all grades) primary to the <u>thyroid</u>
- \rightarrow Code as M8345/3 (Medullary carcinoma of the thyroid)







Functional (=hormone producing) NET/NEC

Code to the specific morphology in case of hormone production

- Functioning tumours:
 - Insulinoma \rightarrow 8151
 - glucagonoma \rightarrow 8152
 - gastrinoma → 8153
 - vipoma → 8155
 - somatostatinoma \rightarrow 8156
 - serotonin producing tumour \rightarrow 8241
 - other/ACTH-producing tumour 8158
- Non-functioning tumours (8240 / 8150)





NET/NEC of the pancreas (topography C25.4)

- NET grade 1 (8240) / Islet cell tumour (8150)
- NET grade 2 (8249)
- Large cell neuroendocrine carcinoma (8013)
- Small cell carcinoma (8041)





New morphology terms & codes in 2nd revision of ICD-O-3

Code	Term
8150/3	Pancreatic neuroendocrine tumour, nonfunctioning (C25.4) Pancreatic endocrine tumour, NOS (C25.4)
8158/3	Endocrine tumour, functioning, NOS

All neuroendocrine tumours are considered malignant, unless they are very small (< 0,5 cm)















